

26711

# how to cut gratings







# TYRO – RO – UNIVERSAL PANEL SAWS

To cut gratings, we recommend manual machines with minimum 11 kW (15 HP). Smaller machines are only recommended for gratings less than 40 mm. Machines with automatic feeder should have min. 18 kW (25 HP) For continuous production, we recommend 22 kW (30 HP)





26711






# **ABRASIVE WHEELS**

- Also called: aluminous abrasive
- for: exists in a lot of different mixtures and qualities for cutting-off nearly all materials. (disadvantage: producing a lot of dust and flames)



# WM-CUTTING DISC (Tungsten-Molybdenum Steel)

- Also called: Warm Cutting-off disc Friction disc
- for: optimal to cut-off gratings Sandwich-Panels Steel sheets up to 5 mm maxi



# TCT – Sawing plate

for: Aluminium, Plastics and (nearly) all non-ferrous metals

#### Special form "DRY-CUTTER"

for: Sandwich-, Trapezoids-Panels and similar Sheets of Steel or Aluminium



- 3 -

26711



Package 1:

RO-2-10 + Clamping Beam or Bridge with cylinders

RO-1,2-10 RO-2-10 Abrasive discØ 400TCT blade for aluØ 400Motor7,5 kWCutting length1,25 / 2 m

Driven by hand wheel T-Slots in the table for other clamping devises

# Clamping Bridge with 3 / 5 cylinders

The universal solution, Clamps any kind of plates up to 120 mm, Only at one side of the cut possible

### **Clamping Beam**

Special solution for plates and gratings up to 80 mm Recommended: 2 peaces, to clamp on both sides of the cut.

Machine only recommended for cutting manually. Gratings only with abrasive wheels. In principle, you can cut any material; cutting speed depends to volume and material.



RO-2-10 with Clamping Bridge



all rights reserved, errors and technical modifications expected

4



Package 2:

RO-2-15 + Clamping Beam or Bridge with cylinders

RO-1-15 RO-2-10

Abrasive disc	Ø 500
Friction disc	Ø 500
Motor	11 kW
Cutting length	1m or 2m
Cutting speed	80 m/s

Driven by hand wheel T-Slots in the table for other clamping devices

# Clamping Bridge with 3 / 5 cylinders

The universal solution, Clamps any kind of plates up to 120 mm, Only at one side of the cut possible

#### **Clamping Beam**

Special solution for plates and gratings up to 80 mm Recommended: 2 peaces, to clamp on both sides of the cut.


For production

Machine only recommended for cutting manually.

In principle, you can cut all materials; cutting speed depends to volume and material. Friction disc only for gratings up to 4 mm, or for steel sheets less than 5 mm.



RO-1-15, manual



- 5 -

RO-2-15, manual



Package 3:

RO-2-25 driven manually or automatically + Clamping Beam or Bridge with cylinders

RO-2-25


Abrasive disc	Ø 500
Friction disc	Ø 500
TCT blade for alu	
Motor	18 kW
0 0	2.000 mm
Cutting speed	80 m/s
Feeder speed 0	14 m/min

Driven by hand wheel or for automatic cuts T-Slots in the table for other clamping devices

**Clamping Bridge** and **Clamping Beam**, see description in package no.2 Only at one side off the cut possible, not sufficient to cut off heavy gratings

For production

In principle, you can cut all materials; cutting speed depends to volume and material. Friction disc, only for gratings smaller than 40 mm, or for steel sheets less than 5 mm.



Special Clamping Beam with 3 cylinders for gratings cylinder to lift the head after the cut







Package 4:

RO-2-30 driven automatically + Clamping Beam + Automatic Back-Stop + Tables

**RO-2-30** 

Abrasive disc	Ø 600
Friction disc	Ø 600
TCT blade for al	
Motor	22 kW
Cutting length	2.000 mm
Cutting speed	80 m/s
Feeder speed 0.	14 m/min

#### **Electronic Back-Stop-System**

Measuring length 4.000 mm Stop lifts automatically after clamping, passage 100 mm Electronic control, see TYRO - VISUMATIC heavy table 4m x 1,3 m, 33 rollers  $\emptyset$  70 mm

table 2,5m, width 1,3 m, 21 rollers, T120 mm table 2,5m, width 1,3 m, 11 rollers, T240 mm

Driven by gear-moor or for automatic cuts

T-Slots in the table for other clamping devices

**Clamping Beam** with additional third cylinder, to reinforce clamping for cuts up to 1.300 mm This cylinder can be taken out of service to make the full cutting length possible.

Cylinder to lift the head after the cut.

Allows to position or to load the next grating, while the head is moving backwards.

For production

In principle, you can cut any material; cutting speed depends to volume and material. Friction disc, only for gratings up to 40 mm, or for steel sheets less than 5 mm.





26711

All machines are available with:

- other cutting length
- other motor power
- different back-stop systems
- Pusher system
- Noise reduction
- Measurements for special tasks

#### Sample for a custom-made unit to cut-off gratings

RO-3-60 Performs indigently with electronic pusher system Voluminous noise reduction measurements Spindle power 45 kW For discs up to 600 mm Cutting length 3 m







# **CLAMPING SYSTEMS**

a) Horizontal clamp

Left side: back-stop, Position und angle adjustable Right side: clamping device, manual with eccentric lever, optional pneumatic driven Both parts are to adjust into the T-slots of the table All along the cutting length and in any position

- only to mount at one side of the cut



b) Clamping bridge 2m, 5 cylinders
Very universal use

The points to press are adjustable by turning and in different heights. Typical use:


Trapezoid sheets, big profiles with non continuous thickness as hydraulic platforms.



 c) Clamping beam (proposal -1)
Is pressing by a small movement (also horizontally against a back-stop)

> Clamping beam (proposal -2) As shown at the right side, but only two cylinders (big range) Optimal for Press-Gratings and Welded gratings until app. 40 mm

d) Clamping device with 3 cylinders high pressure in the inner range



Only in powerful machines > 22 kW, Ø disc 600 mm mini, (big gratings for trucks)



customized clamp in different designs

- 9 -



### **ROLLER TABLES**







#### **BACK-STOP-SYSTEMS**







# ELECTRONIC BACK-STOP - for RO-UNVERSAL - to cut panels and gratings

left side: in measuring position

right side. Lift, to load or unload material

### **PUSHER SYSTEMS**





- 10 -



More than 60 years of experience in cutting-off machines By the inventor of oscillating cuts

More than 25 years of experience in precise positioning of back-stop and feeder systems

CUTTIING-OFF MACHINES

Wet or drv cuts for production or for testing materials

# LENGHT CUTTIING MACHINES

for big dimensions, as panels, gratings and more

SAWIING MACHIINES

for Aluminium, Non Ferrous Metals, Plastics and similar

BACK-STOP SYSTIEMS

reliable, versatile, for every purpose also to upgrade existing Roller Tables



basic for automation



Trennen Versagen vo Sägen

# We offer huge experiences by a lot of custom-made solutions